

BUCHER PUMP to SAFETY CUTOFF SWITCH



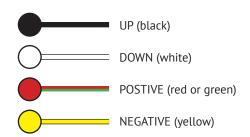
PS025 Safety Cutoff Switch

To protect your pump, please use a safety cutoff switch or ampere breaker.



REMOTE CONNECTIONS

Pierce wired or wireless remotes including the P040 and CP271 connect to a PM319. Wired remotes will have three wires whereas the wireless connections will have four.





Pierce Arrow Inc. • www.piercearrowinc.com • 1-800-658-6301 549 U.S. HWY 287 S. • Henrietta, Texas 76365

CATEGORY

PUMP

PART NO.

PM319

PRODUCT DESCRIPTION

Bucher Pump to Safety Cutoff Swtich

WIRING DESCRIPTION

This chart depicts wiring from a Bucher PM319 pump to the PS025 Pierce safety cutoff switch.

NOTE: Place breaker as close to battery as install allows. Use #4 gauge cable for all connections. Use a 5/16-18" x 3/4" bolt for the ground connection. Wiring not included.

WIRING CHART

Connect the wires to the corresponding signs.

•

POSITIVE (red)



NEGATIVE (yellow)



DOWN (white)



UP (black)