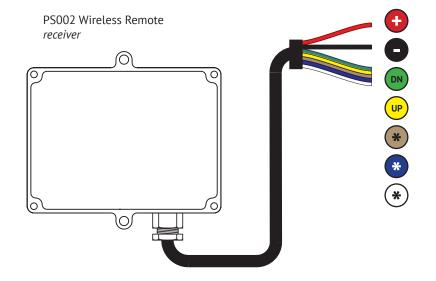

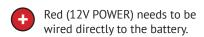
WIRELESS REMOTE to BUCHER PUMP

PS002 Wireless Remote transmitter









Black (GROUND) needs to be wired directly to the battery.

Brown, blue, and white will not be used in this application.

PIERCE

Pierce Arrow Inc. • www.piercearrowinc.com • 1-800-658-6301 549 U.S. HWY 287 S. • Henrietta, Texas 76365

CATEGORY

REMOTE

PART NO.

PS002 to PM319

PRODUCT DESCRIPTION

Two-Function Wireless Remote to Bucher Pump

WIRING DESCRIPTION

This chart depicts wiring from a Pierce PS002 wireless remote to a Pierce PM319 Bucher Pump.

NOTE: Place breaker as close to battery as install allows. Use #4 gauge cable for all connections. Use a 5/16-18" x 3/4" bolt for the ground connection. Wiring not included.

WIRING CHART

Connect the wires to the corresponding signs.

12

12 V (red)

*

NOT USED (brown)

GROUND (black)



NOT USED (blue)



DOWN (green)



NOT USED (white)

UP

UP (yellow)